Road Transport (General) (Application of Road Transport Legislation) Declaration 2009 (No 3)

Disallowable instrument DI2009—97

made under the

Road Transport (General) Act 1999, section 12 (Power to include or exclude areas in road transport legislation)

1 Name of instrument

This instrument is the *Road Transport (General) (Application of Road Transport Legislation) Declaration 2009 (No 3)*

2 Commencement

This instrument commences on 20 June 2009.

3 Declaration

I declare that the road transport legislation does not apply to a road or road related area that is a special stage of the 2009 Converga Safari Rally.

4 Period of effect of declaration

The declaration has effect on 20 June 2009 in relation to a special stage of the event for any period beginning when an event official declares the stage active for a testing session, a media event or rally competition and ending when an event official declares course control for the stage closed.

5 Definitions

In this instrument:

event means the 2009 Converga Safari Rally.

special stage, in relation to the event, means a road or road related area identified for the event on the attached maps:

- Special Stage 1 Pipeline;
- Special Stage 2 Bluetts1;
- Special Stage 3 East West I;

- Special Stage 4 Hyles I;
- Special Stage 5 Sugarloaf I;
- Special Stage 6 East West II;
- Special Stage 7 Hyles II;
- Special Stage 8 Sugarloaf II.

6 Expiry

This instrument expires on 21 June 2009.

Jon Stanhope Minister for Transport 12 June 2009



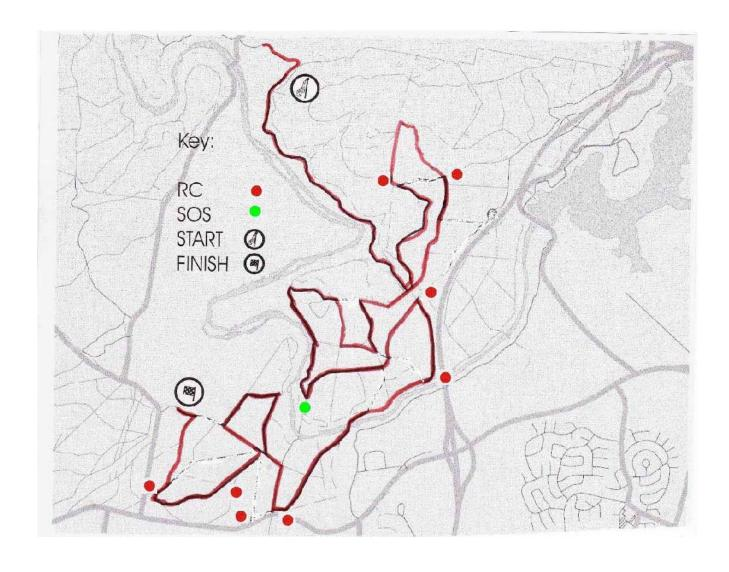
2009 Converga Safari Rally - Event Itinerary

Section 1 1.1 Liaison - Start 0.00 5.99 5.99 0.00 0.09 9.45 10:00 10:14 11:48 1.2 SST Pipeline 18.48 2.94 2.142 0.00 0.25 9.57 10:12 10:27 10:27 10:27 10:28 10:00 12.88 12.80 12.88 12.88 12.88 12.88 12.88 12.88 12.88 12.88 12.88 12.88 12.81 12.93 14.11 12.88 14.11 12.88 14.11 12.88 14.11 12.88 14.11 12.88 14.11 12.88 14.11 12.88 14.11 12.88 14.11 12.88 14.11 12.88 14.11 12.88 14.11 12.88 14.11 12.88 14.11 12.89 14.11 12.89 14.11 14.29 14.11 14.29 14.21 14.29 14.21 14.21 14.21 14.21 14.21 14.22 12.23 12.23 12.23 14.21	57	Stage Number & Name	Competitve Distance (km)	Liaison Distance (km)	Total Distance (km)	Service Time (h:min)	Time Allowed incl. Service (h:min)	000	00	0	Car 1	Car 40	Control	Average Speed (kph)
con - Start 0.00 5.99 5.99 0.00 0.09 9.45 10.00 10.15 10.00 10.15 10.00 10.15 10.00 10.15 10.00 10.15 10.00 10.15 10.00 10.15 10.00 <th< th=""><th>Section</th><th>on 1</th><th></th><th></th><th></th><th></th><th></th><th></th><th></th><th></th><th></th><th></th><th></th><th></th></th<>	Section	on 1												
Pipeline 18.48 2.94 21.42 0.00 0.25 9.57 10.12 10.27 10.40 Bluetts 10.14 34.35 44.49 0.15 1.03 10.25 10.40 10.57 11.10 East West I 21.36 7.18 29.14 0.00 0.20 0.45 12.28 12.38 12.16 Hyles I 7.40 9.62 17.02 0.20 0.45 12.28 12.38 12.53 Sugarloaf I 30.68 5.34 36.02 0.40 1.20 12.20 12.31 12.45 12.38 12.53 roup Out 0.00 0.00 0.00 0.20 0.20 14.24 14.50 15.14 15.0 Hyles II 7.40 9.62 17.02 0.20 0.41 16.29 16.14 16.29 16.14 16.29 Sugarloaf II 30.68 40.38 71.06 0.00 0.00 0.41 16.24 16.29 16.14 16.29	1.1	Liaison - Start	00:00	5.99	5.99	00.00	60:0	9:45	10:00	10:15	10:30	11:48	12:18	86.68
Bluetts 10.14 34.35 44.49 0.15 1.03 10.25 10.40 10.55 11.10 10.55 11.10 <th< td=""><td>1.2</td><td>SS1 Pipeline</td><td>18.48</td><td>2.94</td><td>21.42</td><td>00:00</td><td>0:25</td><td>9:57</td><td>10:12</td><td></td><td>10:42</td><td>12:00</td><td>12:30</td><td>51,41</td></th<>	1.2	SS1 Pipeline	18.48	2.94	21.42	00:00	0:25	9:57	10:12		10:42	12:00	12:30	51,41
East West I 21.96 7.18 29.14 0.00 0.33 11:31 11:46 12:01 12:16 Hyles I 7.40 9.62 17.02 0.20 0.45 12:08 12:23 12:38 12:53 Sugarloaf I 30.68 5.34 36.02 0.40 1.20 12:67 13:12 13:27 13:42 roup In 0.00 0.00 0.00 0.00 17:80 0.00 14:21 14:36 14:51 15:05 15:05 15:22 15:17 15:29 15:05 15:29	1.3	SS2 Bluetts	10.14	34.35	44.49	0:15	1:03	10:25	10:40	10:55	11:10	12:28	12:58	55.61
Hyles I 7.40 9.62 17.02 0.20 0.45 12.08 12.23 12.33 12.53 1		SS3 East West I	21.96	7.18	29.14	0:00	0:33	11:31	11:46	12:01	12:16	13:34	14:04	52.98
Sugarloaf Inaction Sugar Sugar Inaction Sugar Sugar Inaction Sugar Inacti	1.5	SS4 Hyles I	7.40	9.62	17.02	0:20	0:45	12:08		12:38	12:53	14:11	14:41	40.85
roup lin 0.00 0.00 0.00 0.00 17.80 0.00 17.80 17.80 17.80 0.00 17.80 17.80 17.80 0.00 14.44 14.59 15.14 15.29 15.14 15.		SS5 Sugarloaf I	30.68	5.34	36.02	0:40	1:20	12:57	13:12	13:27	13:42	15:00	15:30	54.03
roup Out 0.00 17.80 17.80 0.00 17.80 17.80 0.00 17.84 14:59 15:14 15:29 15:14 15:29 15:14 15:29 15:14 15:29 15:14 15:29 15:14 15:29 15:14 15:29 15:14 15:29 15:14 15:29 15:14 16:29 15:29 16:14 16:29 17:14 16:29 17:14 16:29 17:14 16:29 17:14 16:29 17:14 16:29 17:14 16:29 17:14 16:29 17:14 16:29 17:14 16:29 17:14 16:29 17:14 18:22 18:17 18:22 18:17 18:22 18:27 18:22 18:27 18:22 18:27 18:22 18:27 18:22 18:27 18:22 18:27 18:22 18:27 18:22 18:22 18:22 18:22 18:22 18:22 18:22 18:22 18:22 18:22 18:22 18:22 18:22 18:22 18:22 18:22 <th< td=""><td>1.8</td><td>Regroup In</td><td>00:00</td><td>0.00</td><td>0.00</td><td>0:00</td><td>0:20</td><td>14:21</td><td></td><td>14:51</td><td>15:06</td><td>16:24</td><td>16:54</td><td>00'0</td></th<>	1.8	Regroup In	00:00	0.00	0.00	0:00	0:20	14:21		14:51	15:06	16:24	16:54	00'0
st II 0.00 17.80 17.80 0.00 0.20 14:44 14:59 15:14 15:29 st II 21.96 7.40 9.62 17.02 0.20 0.41 15:44 15:29 15:14 16:29 sf II 30.68 40.38 71.06 0.00 1.04 16:29 16:44 16:59 17:14 18:22 148.70 140.40 289.10 1.35 7:13 17:52 18:07 18:22	Section	on 2								X				
set II 21.96 7.18 29.14 0.00 0.33 15.07 15.22 15.37 15.52 af II 30.68 40.38 71.06 0.00 1.04 16.24 15.52 16.14 16.29 148.70 140.40 289.10 1.35 7.13 17.52 18.07 18.22	2.1	Regroup Out	00:00	17.80	17.80	0:00	0:20	14:44		15:14	15:29	16:47	21:21	53,40
SS7 Hyles II 7.40 9.62 17.02 0.20 0.41 15.44 15.59 16.14 16.29 SS8 Sugarloaf II 30.68 40.38 71.06 0.00 1.04 16.29 16.44 16.59 17.14 Finish 17.37 17.57 17.52 18.07 18.22 TOTAL 148.70 140.40 289.10 1.35 7.13	2.2	SS6 East West II	21.96	7.18	29.14	00:00	0:33	15:07		15:37	15:52	17:10	17:40	52.98
SS8 Sugarloaf II 30.68 40.38 71.06 0:00 1:04 16:29 16:44 16:59 17:14 Finish 17.37 17:52 18:07 18:22 TOTAL 148:70 140:40 289:10 1:35 7:13 17:52 18:07 18:22		SS7 Hyles II	7.40	9.62	17.02	0:20	0:41	15:44		16:14	16:29	17:47	18:12	48.63
Finish		SS8 Sugarloaf II	30.68	40.38	71.06	00:00	1:04	16:29	16:44	16:59	17:14	18:32	19:02	66.62
. 148,70 140,40 289,10 1:35		Finish				100		17:37		18:07	18:22	19:40	20:10	51.32
		TOTAL	148.70	140.40	289.10	1:35	7:13							

2 minute gaps for the entire event

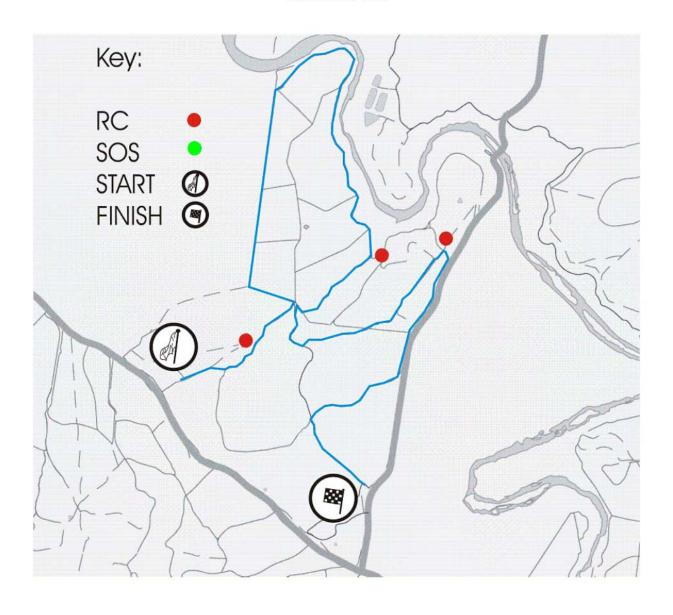
Special Stage 1

PIPELINE



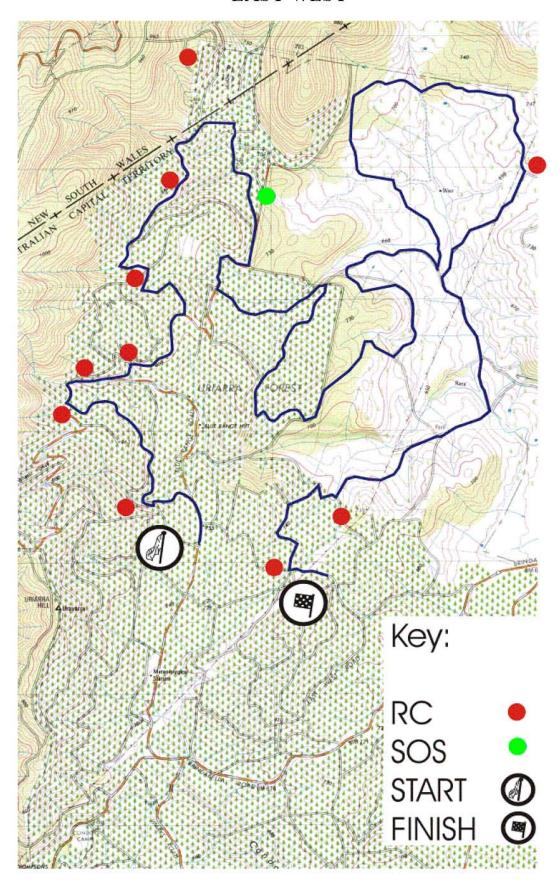
Special Stage 2

BLUETTS

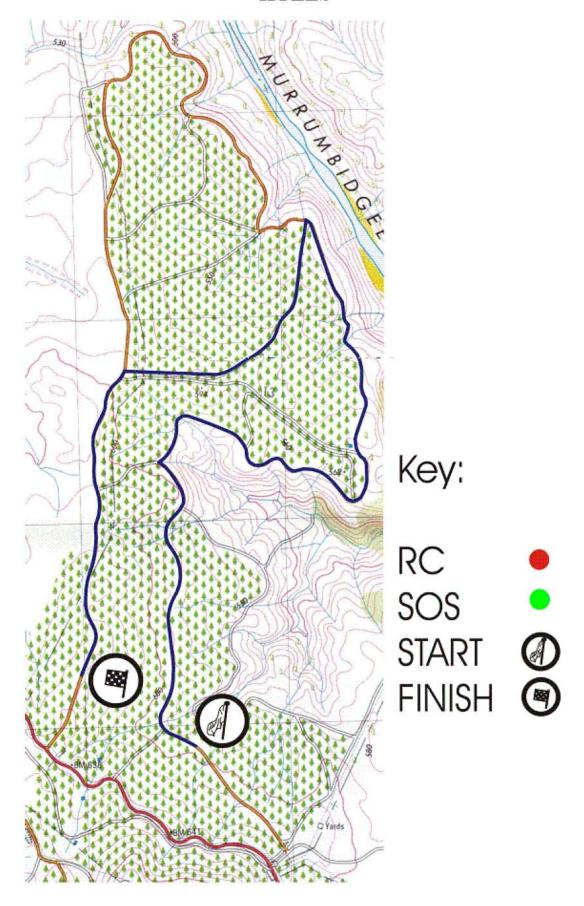


Special Stage 3 & 6

EAST WEST



Special Stage 4 & 7 HYLES



Special Stage 5 & 8 Sugarloaf

